WARRANTY DATE CODE

REFERENCE GUIDE

Hunter®

RESIDENTIAL & COMMERCIAL IRRIGATION Built on Innovation®





STATEMENT OF WARRANTY Hunter Residential & Commercial Irrigation

Hunter Industries Incorporated ("Hunter") warrants the following products to be free of defects in materials or workmanship under normal use in landscape irrigation applications for the specified period of time outlined below from the original date of manufacture:

ONE YEAR	ROTORS	SRM	MICRO	Micro Sprays, PLD Fittings, Rigid Risers, Air Relief Valves, RZB
TWO YEARS	ROTORS	HCV, PGJ, PGP®-ADJ	CONTROLLERS	BTT, HC, HPC, NODE, NODE-BT, Pro-C® Families, Pro-HC, PSR, ROAM, X2™, XC Hybrid, X-Core®, WAND
	SPRAYS	HSBE Family, PS Ultra Family, SJ, FLEXsg	SENSORS	HC Flow Meter
	NOZZLES	AFB, MSBN, PCB, PCN, Spray Nozzles	MICRO	ACZ, Accu Sync, Eco-Indicator, IH Risers, MLD, Multi-Port Emitters, Multi-Purpose Box, PCZ, PLD-LOC Fittings, Point Source Emitters, RZWS, Senninger Regulators, Tubing
	VALVES	PGV Family	TOOLS	SpotShot
THREE YEARS	CONTROLLERS	EZ Decoder System, ROAM XL	MP ROTATOR®	All
	CONTROLLERS	EZ Decoder System, ROAM XL PGP Ultra, I-20, I-25, I-40, I-50, I-80, I-90 Families	MP ROTATOR®	IMMS Central Control Products, A2CWIFI, A2CLAN, A2CLTE, LANKIT, WIFIKIT
YEARS FIVE				IMMS Central Control Products, A2CWIFI, A2CLAN,
YEARS FIVE	ROTORS	PGP Ultra, I-20, I-25, I-40, I-50, I-80, I-90 Families	CENTRAL	IMMS Central Control Products, A2CWIFI, A2CLAN, A2CLTE, LANKIT, WIFIKIT
YEARS FIVE	ROTORS	PGP Ultra, I-20, I-25, I-40, I-50, I-80, I-90 Families Pro-Spray®, Pro-Spray PRS30, Pro-Spray PRS40	CENTRAL SENSORS MICRO	IMMS Central Control Products, A2CWIFI, A2CLAN, A2CLTE, LANKIT, WIFIKIT Clik Sensors, HFS, WFS, MWS, Solar Sync® Eco-Mat®, Eco-Wrap®, HDL, HDL-COP, ICZ

If used for agricultural applications, Hunter limits the warranty for its spray, rotator, and rotor products to a period of one (1) year from original date of manufacture. This agriculture limitation supersedes all other warranties expressed or implied.







ROTORS

Hunter®



I-20-SS, I-25, I-40, I-50

Date code is located on the bottom of the riser, removed from body.

(yr/mo)

Warranty Period: 5 years



PGJ, SRM

Date code is located on the bottom of the riser, removed from body. $\label{eq:code} % \begin{center} \begin{c$

(yr/mo)

Warranty Period: 1 and 2 years

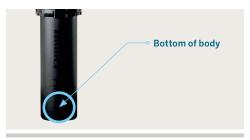


1-80

Date code is located on the back of the riser, removed from body.

(mo/yr)

Warranty Period: 5 years



PGP-04-PRB, I-20-PRB, PR-075

Date code is located on the bottom of the body. **(yr/mo)**

Warranty Period: 5 years



I-90

Date code is located on the lower diameter of the riser. (mo/yr)

Warranty Period: 5 years



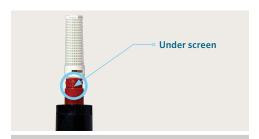
PGP®-ADJ, PGP Ultra, I-20 Plastic

Date code is located on the nozzle housing. (vr/mo)

Warranty Period: 2 and 5 years

MP ROTATOR® & SPRAYS

Hunter®



MP Rotator

Date code is located under the screen. (mo/dy/yr)

Warranty Period: 3 years



Pro-Spray PRS30

Date code is located on the body cap. (q/yr)

Warranty Period: 5 years



Pro-Spray®

Date code is located on the body cap. (q/yr)

Warranty Period: 5 years



Pro-Spray PRS40

Date code is located on the body cap. (q/yr)

Warranty Period: 5 years



PROS-00

Date code is located on the lower diameter of the riser. (q/yr) $\$

Warranty Period: 5 years



PS Ultra

Date code is located in the ridges of the cap. (q/yr)

VALVES

Hunter®



1" PGV

Date code is located on top of the bonnet. **(mo/yr)**

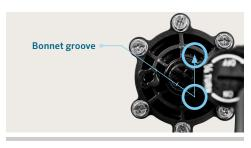
Warranty Period: 2 years



PGV-JT

Date code is located on the side of the inlet. **(mo/yr)**

Warranty Period: 2 years



PGV-ASV

Date code located in the bonnet groove. (mo/yr)

Warranty Period: 2 years



1½", 2" PGV

Date code is located on top of the bonnet. **(mo/yr)**

Warranty Period: 2 years



IBV

Date code is located on top of the bonnet. **(mo/yr)**

Warranty Period: 5 years



ICV

Date code is located on top of the bonnet. **(mo/yr)**

VALVES & ACCESSORIES

Hunter®



Solenoid

Date code is located on the top. Below ON (yr/wk), below OFF (mo/yr)

Warranty Period: 5 years



Quick Coupler

Date code is located on top of the valve. (mo/yr)

Warranty Period: 5 years



Accu Sync®

Date code is located on lower diameter near the thread end.

(mo/yr)

Warranty Period: 5 years

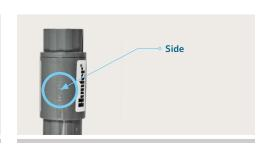


SRV

Date code is located on top of the bonnet.

(mo/yr)

Warranty Period: 2 years



HCV

Date code is located on the side. (mo/yr)

Hunter®



ACC2 Modules

Date code is located on the bottom or back side. (mo/yr)

Warranty Period: 5 years



ACC Compartment

Date code is located in back of the wire compartment. **(mo/yr)**

Warranty Period: 5 years



ACC2 Communication Modules

Date code is located on the back side. (yr/mo/dy)

Warranty Period: 5 years



ACC Facepack

Date code is located in the battery compartment. (mo/yr)


Warranty Period: 5 years



ACC Communication Modules

Date code is located on the back side. (mo/yr)

Warranty Period: 5 years



ACC Master Module

Date code is located on top of the connection plate. **(mo/yr)**

Hunter®



ACC2 Compartment

Date code is located on the right wall of the wiring compartment.

(mo/yr)

Warranty Period: 5 years



BTT

Date code is located on the back side.

(mo/yr)

Warranty Period: 2 years



ACC2 Facepack

Date code is located on the back side. (mo/yr)

Warranty Period: 5 years



DUAL-48M Module

Date code is located on the back side. (mo/yr)


Warranty Period: 5 years



ADM-99

Date code is located on the back side. (mo/yr)

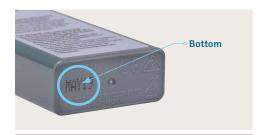
Warranty Period: 5 years



DUAL® Decoder

Date code is located on the back side, or on the bottom. **(mo/yr)**

Hunter®



EZ-1 Decoders

Date code is located on the bottom. (mo/yr)

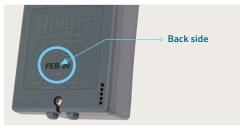
Warranty Period: 3 years



HCC Facepack

Date code is located on the back side. (mo/yr)

Warranty Period: 5 years



EZ-DM Module

Date code is located on the back side. (mo/yr)

Warranty Period: 3 years



HCC Power Module

Date code is located on the back side. (mo/yr)

Warranty Period: 5 years



HC

Date code is located on the back side. (mo/yr)

Warranty Period: 2 years



HPC (Pro-C Hydrawise) Facepack

Date code is located on the back side.

(mo/yr)

Hunter®



I-Core® Compartment

Compartment date code is located in the lower right wire compartment.

(mo/yr)

Warranty Period: 5 years



ICC2 and HCC Compartment

Date code is located on the back right wall of the wiring compartment. $% \label{eq:compartment}%$

(mo/yr)

Warranty Period: 5 years



I-Core® Facepack

Facepack date code is located in the battery compartment.

(mo/yr)

Warranty Period: 5 years



ICC2 Facepack

Date code is located on the lower back side. (mo/yr)

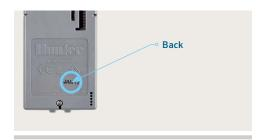
Warranty Period: 5 years



I-Core Module

Date code is located on the bottom or back side. (mo/yr)

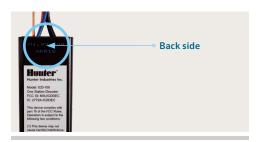
Warranty Period: 5 years



ICC2 Module

Date code is located on the bottom or back side. (mo/yr)

Hunter®




ICD Decoders

Date code is located on the back side, above approvals label or on the bottom.

(mo/yr)

Warranty Period: 5 years



NODE-BT

Date code is located in the battery compartment. (mo/yr)

Warranty Period: 2 years



ICD-HP

Date code is located on the back side. (mo/yr)


Warranty Period: 5 years



PCM Module

Date code is located on the bottom or back side. (mo/yr)

Warranty Period: 2 years



NODE

Date code is located in the battery compartment. **(mo/yr)**

Warranty Period: 2 years



PC-DM Module

Date code is located on the bottom or back side. **(mo/yr)**

Hunter®



Pro-C[®], PCC Facepack

Date code is located on the back side. (mo/yr)

Warranty Period: 2 years



PSR

Date code is located on the inside cover. (mo/yr)

Warranty Period: 2 years



Pro-C®, PCC, HPC Compartment

Date code is located in the top right wire compartment. (mo/yr) $\,$

Warranty Period: 2 years



RAD-3

Date code is located on the back side. (mo/yr)

Warranty Period: 5 years



Pro-HC

Date code is located on the bottom right wall of the wiring compartment.

(mo/yr)

Warranty Period: 2 years



ROAM Receiver

Date code is located on the back side.

(mo/yr)

Hunter®



ROAM Transmitter

Date code is located in the battery compartment cover. $\mbox{(mo/yr)}$

Warranty Period: 2 years

Bottom

Bottom side



ROAM XL Receiver

Date code is located on the back side. (mo/vr)

Warranty Period: 3 years



Back side

WVP, WVC


Date codes are located in the battery compartment. (mo/yr)

Warranty Period: 2 years

X-Core® Indoor

Date code is located on the bottom of the controller. **(mo/yr)**

Warranty Period: 2 years



ROAM XL Transmitter

Date code is located in the battery compartment. **(mo/yr)**

Warranty Period: 3 years



X-Core®, XC Hybrid

Date code is located in the lower right area of the wiring compartment. $% \label{eq:compartment} % \label{eq:compartmen$

(mo/yr)








Date code is located under the wiring terminal strip. **(mo/yr)**

Warranty Period: 2 years

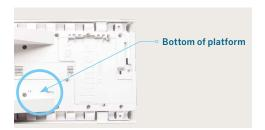


WAND

Date code is located on the backside of the module. **(mo/yr)**

SENSORS

Hunter®



ET Sensor

Date code is located on the bottom of sensor platform. $\mbox{(mo/yr)}$

Warranty Period: 2 years



HC Flow Meter

Date code is located under cap and around the meter lens.

(yr/mo)

Warranty Period: 2 years



Flow-Clik®, Flow-Sync®

Receiver date code is located on the back side. **Sensor** date code is located on the side.

(mo/yr)

Warranty Period: 5 years

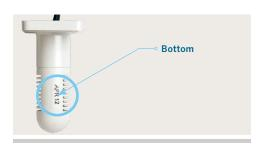


Mini-Clik®

Date code is located on the side.

(mo/yr)


Warranty Period: 5 years



Freeze-Clik®

Date code is located on the bottom of the sensor. **(mo/yr)**

Warranty Period: 5 years



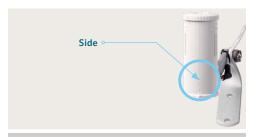
MWS

Date code is located on the side.

(mo/yr)

SENSORS

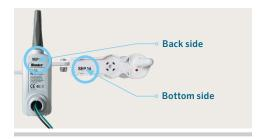
Hunter[®]



Wired Rain-Clik®

Date code is located on the side. (mo/yr)

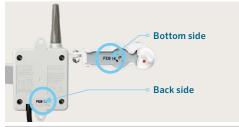
Warranty Period: 5 years



Wireless Solar Sync

Receiver date code is located on the back side. Sensor date code is located on the bottom. (mo/yr)

Warranty Period: 5 years

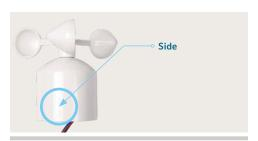


Wireless Rain-Clik

 $\label{lem:code} \textbf{Receiver} \ \text{date code is located on the back side}. \ \textbf{Sensor} \ \text{date code is located on the bottom}.$

(mo/yr)

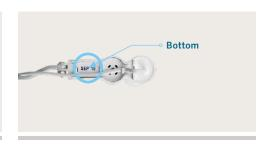
Warranty Period: 5 years



Wind-Clik®

Date code is located on the side. (mo/yr)

Warranty Period: 5 years



Wired Solar Sync®

Date code is located on the bottom of the sensor. **(mo/yr)**

Warranty Period: 5 years

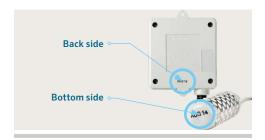


Wireless Flow Sensor

Receiver date code is located on the bottom side.
Sensor date code is located on the side.
(mo/yr)

SENSORS & MICRO





Soil-Clik®

 $\label{eq:code} \textbf{Receiver} \ \text{date code} \ \text{is located on the back side}. \ \textbf{Sensor} \ \text{date code} \ \text{is located on the bottom}.$

(mo/yr)

Warranty Period: 5 years



HDL

Date code is located on the length of dripline. **(mo/yr)**



HUNTER CUSTOMER SUPPORT

At Hunter, we've always believed the difference lies in providing world-class product support to make your job easier. When you need technical help, whether it's to ask a quick question or to get product-specific troubleshooting assistance, you can count on Hunter to provide the best support in the industry. Our knowledgeable experts are always available to help you.

Technical Support

Contact us for support with all Hunter and FX Luminaire products. Both English- and Spanish-speaking representatives are available.

Phone: 800-733-2823

Email: support@hunterindustries.com

Hours: Monday-Friday, 6 a.m. to 4 p.m. PST/PDT, excluding holidays

Online Product Support

Visit our Support Library for instructional videos, owner's manuals, installation details, articles, and more.

Learn more at hunterindustries.com/support.

Customer Service

Our dedicated Customer Service Representatives are available for assistance with product orders, order status, RMAs, and more. Call us today at **800-383-4747**.

Hunter University

The comprehensive online training programs available through Hunter University are designed to help you and your customers become familiar with Hunter products — for free! Many courses are also available in Spanish. Learn more at **training.hunterindustries.com**.

Hunter Preferred Program

Your customers can earn points for purchasing Hunter and FX Luminaire products that can be redeemed for prizes, trips, credit, and more. Contractors and public agencies can enroll online at

preferred.hunterindustries.com.

Questions about the program?

Phone: 877-888-0167

Email: hunter.preferred@hunterindustries.com



Helping our customers succeed is what drives us. While our passion for innovation and engineering is built into everything we do, it is our commitment to exceptional support that we hope will keep you in the Hunter family of customers for years to come.

I hig & Swid

Gene Smith, President, Landscape Irrigation and Outdoor Lighting

Website hunterindustries com

USA HEADQUARTERS

1940 Diamond Street San Marcos, California 92078, USA TEL: 760-744-5240

MEXICO MANUFACTURING

ISO 9001:2015 Certified Calle Nordika #8615 Parque Industrial Nordika Tijuana, B.C., Mexico CP, 22640 TEL: +52 664-903-1300 **Customer Support** 800-383-4747

EUROPE

Avenida Diagonal 523, 50-2a Edificio Atalaya 08029 Barcelona, Spain TEL: +34 9-34-94-88-81

AUSTRALIA

Suite 7, 202 Ferntree Gully Road Notting Hill, Melbourne Victoria 3168, Australia TEL: +61 3-9562-9918 Technical Service 800-733-2823

MIDDLE EAST

P.O. Box 2370 Amman, 11941, Jordan TEL: +962 6-5152882

CHINA

B1618, Huibin Office Bldg. No. 8 Beichen Dong Street Beijing 100101, China TEL: +86 10-84975146